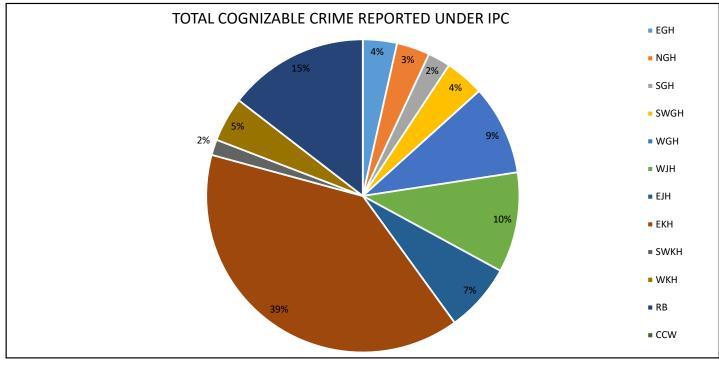
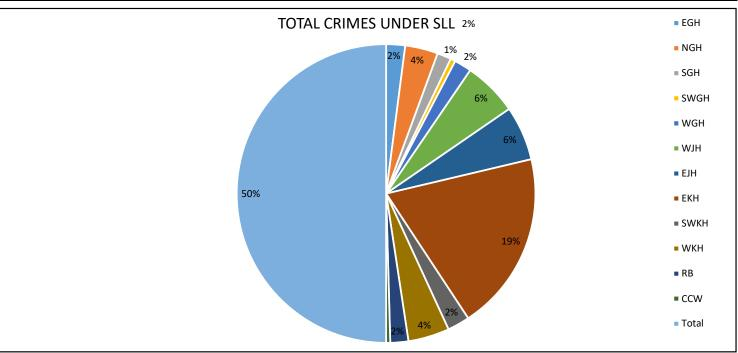
District-wise Cognizable Crimes ((under IPC) Reported	in Meghalaya During the year 2018
-----------------------------------	----------------------	-----------------------------------

Sl. No.	Crime Head	EGH	NGH	SGH	SWGH	WGH	WJH	EJH	ЕКН	SWKH	WKH	RB	CCW	Total
1	MURDER	7	2	3	7	10	15	10	20	5	7	9		95
2	ATTEMPT TO COMMIT MURDER	1	1	3	0	3	20	1	11	0	5	5		50
3	C.H. NOT AMOUNTING TO MURDER	1	0	0	0	2	2	0	3	0	0	1		9
4	RAPE	0	0	3	3	7	13	5	7	1	8	40		87
5	ATTEMPT TO COMMIT RAPE	0	0	0	0	5	4	0	4	1	1	7		22
6	KIDNAPPING & ABDUCTION	5	21	12	7	20	9	12	42	1	3	16		148
7	DACOITY	1	0	3	3	4	2	0	4	3	1	6		27
8	ROBBERY	1	0	0	1	2	7	6	26	0	2	11		56
9	CRIMINAL TRESPASS/BURGLARY	0	2	1	2	12	22	29	177	3	23	16		287
10	THEFTS	27	26	9	26	68	46	27	327	10	28	77		671
11	RIOTS	0	0	0	0	0		0	0	0	0	1		1
12	CRIMINAL BREACH OF TRUST	2	0	1	0	3	4	4	14	0	0	1		29
13	CHEATING	8	0	8	0	14	7	11	121	1	11	20		201
14	FORGERY	3	5	0	0	0	2	0	14	2	0	3		29
15	COUNTERFEITING	0	0	0	0	0	0	0	0	0	0	0		0
16	ARSON	3	0	0	0	0	8	2	33	4	3	6		59
17	GRIEVOUS HURT	0	3	0	7	18	11	14	39	2	4	3		101
	DOWRY DEATHS	0	0	0	0	0	0	0	1	0	0	0		1
19	ASSAULT ON WOMEN WITH INTENT TO OUTRAGE HER MODESTY	5	7	0	14	9	11	4	30	2	3	10		95
	INSULT TO THE MODESTY OF A WOMEN	0	2	0	1	2	2	0	9	0	0	0		16
	CRUELTY BY HUSBAND OR RELATIVES	0	1	2	0	5	2	0	6	0	2	0		18
	IMPORTATION OF GIRLS FROM FOREIGN COUNTRY	0	0	0	0	0	0	0	0	0	0	0		0
	DEATH BY NEGLIGENCE	4	1	3	16	15	17	27	35	0	10	29		157
24	CAUSING INJURIES UNDER RASH DRIVING	0	0	0	7	8	5	6	34	0	4	31		95
25	OFFENCES AGAINST STATE	5	0	0	0	0	1	0	3	0	0	0		9
26	EXTORTION	5	3	5	5	6	0	2	6	0	4	4		40
27	HUMAN TRAFFICKING (SEC.370& 370 A IPC	0	0	0	0	0	0	0	0	0	0	1		1
28	UNNATURAL OFFENCES	0	0	0	0	1	0	0	1	0	0	0		2
29	OTHER IPC CRIMES	25	26	15	19	57	92	47	178	12	16	128		615
30	TOTAL COGNIZABLE IPC CRM	103	100	68	118	271	302	207	1145	47	135	425	İ	2921



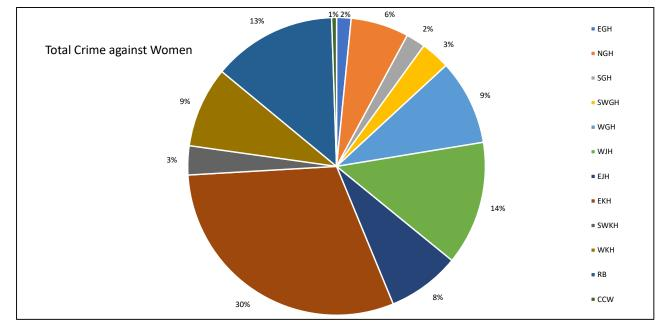
	District-wise distribution of Cognizable				ĺ ĺ					Ĭ			1	r
SI. No.	Crime Head	EGH	NGH	SGH	SWGH	WGH	WJH	EJH	ЕКН	SWKH	WKH	RB	CCW	Total
1	ARMS ACT	10	0	1	0	1	0	4	2	1	2	2		23
2	N.D.P.S. ACT	0	1	2	0	2	8	4	52	1	9	2		81
3	GAMBLING ACT	0	8	0	0	1	0	0	0	0	0	0		9
4	EXCISE ACT	0	0	0	0	0	0	0	0	0	0	0		0
5	EXPLOSIVE ACT/ E.S. ACT	3	0	0	0	0	1	0	1	0	0	0		5
6	IMMORAL TRAFFIC (P) ACT	0	0	0	0	0	0	0	2	0	0	0		2
7	ESSENTIAL COMMODITIES ACT, 1955	0	0	0	0	0	0	0	0	0	0	0		0
8	DOWRY PROHIBITION ACT, 1961	0	0	0	0	0	0	0	0	0	0	0		0
9	COPYRIGHT	0	0	0	0	0	0	0	2	0	0	0		2
10	FOREST ACT, 1927	0	0	0	0	0	0	0	0	0	0	0		0
11	INFORMATION TECHNOLOGY ACT, 2000	6	1	0	0	0	3	0	37	1	2	8	5	63
12	ELECTRICITY ACT,2003	0	0	0	0	0	0	0	1	0	0	0		1
13	UNLAWFUL ACTIVITIES (PREVENTION) ACT, 1967	0	0	1	0	0	0	0	0	0	1	0		2
14	PREVENTION OF DAMAGE TO PUBLIC PROPERTY ACT, 1984	0	0	1	0	0	0	0	4	4	0	1		10
15	FOREIGNERS ACT, 1946	0	0	6	0	6	2	2	3	5	1	0		25
16	JUVENILE JUSTICE (CARE AND PROTECTION OF CHILDREN) ACT, 2000	0	0	0	0	0	0	0	1	1	0	2		4
17	POCSO Act(2012)	4	16	6	0	11	44	24	105	14	35	7		266
18	OTHER SLL CRIMES	0	14	0	6	0	8	32	8	0	0	0		68
19	TOTAL CRIMES UNDER SLL	23	40	17	6	21	66	66	218	27	50	22	5	561
20	TOTAL COGNIZABLE IPC CRM	103	100	68	118	271	302	207	1145	47	135	425	0	2921
21	TOTAL COGNIZABLE CRIMES (IPC+SLL)	126	140	85	124	292	368	273	1363	74	185	447	5	3482



nizabla Crin SII) D rtad in Mahala durin a th 2018 District x distributio fC ---1 J.

SL	CrimeHead	EGH	NGH	SGH	SWGH	WGH	WJH	EJH	ЕКН	SWKH	WKH	RB	CCW	Total
1	Murder with Rape/Gang Rape	0	0	0	0	0	0	0	4	0	0	0	0	4
2	Dowry Deaths	0	0	0	0	0	0	0	1	0	0	0	0	1
3	Abetment to Suicide of Women	0	0	0	0	0	0	0	0	0	0	0	0	0
4	Miscarriage	0	0	0	0	0	0	0	0	0	0	0	0	0
5	Cruelty by Husband or his relatives	0	1	2	0	5	2	0	6	0	2	0	0	18
6	Kidnapping and Abduction of Women	0	10	1	0	14	3	12	4	0	2	12	0	58
7	Human Trafficking	0	0	0	0	0	0	0	0	0	0	1	0	1
8	Rape	0	0	3	3	7	13	5	7	1	8	40	0	87
9	Attempt to Commit Rape	0	0	0	0	5	4	0	4	1	1	7	0	22
10	Assault on Women with Intent to Outrage her Modesty	5	7	0	14	9	11	4	30	2	3	10	0	95
11	Insult to the Modesty of Women	0	2	0	1	2	2	0	9	0	0	0	0	16
12	Total IPC Crimes against Women	5	20	6	18	42	35	21	65	4	16	70	0	302
1	Dowry Prohibition Act	0	0	0	0	0	0	0	0	0	0	0	0	0
2	Immoral Traffic (Prevention) Act	0	0	0	0	0	0	0	2	0	0	0	0	2
3	Protection of Women from Domestic Violence Act	0	0	0	0	0	0	0	0	0	0	0	0	0
4	Cyber Crimes/Information Technology Act	0	0	0	0	0	0	0	1	0	0	0	3	4
5	Protection of Children from Sexual Violence Act	4	16	6	0	11	42	24	105	14	34	7	0	263
6	Total SLL Crimes against Women	4	16	6	0	11	42	24	108	14	34	7	3	269
7	Total Crime against Women	9	36	12	18	53	77	45	173	18	50	77	3	571

District Wise Statement on Crimes against Women during 2018



District-Wise Crime against Children during the year 2018

	District-Wise Crime against Children during the year 2018													
SL NO	CRIME HEADS	EGH	NGH	SGH	SWGH	WGH	WJH	EJH	ЕКН	SWKH	wкн	RB	CCW	TOTAL
1	Murder	0	0	0	0	0	1	0	0	0	0	0	0	1
2	Abetment of Suicide of Child	0	0	0	0	0	0	0	0	0	0	0	0	0
3	Attempt to Commit Murder	0	0	0	0	0	2	0	0	0	0	0	0	2
4	Infanticide	0	0	0	0	0	0	0	1	0	0	0	0	1
5	Foeticide	0	0	0	0	0	1	0	0	0	0	0	0	1
6	Exposure and Abandonment	0	0	0	0	0	0	0	0	0	0	1	0	1
7	Simple Hurt	0	0	0	0	1	0	0	0	0	0	0	0	1
8	Grievous Hurt	0	0	0	0	1	0	0	0	0	0	0	0	1
9	Kidnapping and Abduction of Children	3	6	0	0	15	5	1	33	0	0	4	0	67
10	Human Trafficking	0	0	0	0	0	0	0	0	0	0	1	0	1
11	Selling of Minors for Prostitution	0	0	0	0	0	0	0	0	0	0	0	0	0
12	Buying of Minors for Prostitution	0	0	0	0	0	0	0	0	0	0	0	0	0
13	Rape	0	0	0	0	1	0	0	0	0	0	24	0	25
14	Attempt to Commit Rape	0	0	0	0	0	1	0	0	0	0	5	0	6
15	Assault on Women with Intent to Outrage her Modesty	0	0	0	0	0	2	0	0	0	0	3	0	5
16	Insult to the Modesty of Women	0	0	0	0	0	0	0	0	0	0	0	0	0
17	Other IPC Crimes	0	0	0	0	2	0	0	0	0	0	0	0	2
18	Total IPC Crimes against Children	3	6	0	0	20	12	1	34	0	0	38	0	114
19	Protection of Children from Sexual Offences Act.	4	16	6	0	11	44	24	105	14	35	7	0	266
20	Juveniles Justice (Care and Protection of Children) Act	0	0	0	0	0	0	0	1	1	0	2	0	4
21	Immoral Traffic (Prevention) Act	0	0	0	0	0	0	0	0	0	0	0	0	0
22	Child Labour (Prohibition & Regulation) Act	0	0	0	0	0	0	0	0	0	0	0	0	0
23	Prohibition of Child Marriage Act	0	0	0	0	0	0	0	0	0	0	0	0	0
24	Transplantation of Human Organs Act	0	0	0	0	0	0	0	0	0	0	0	0	0
25	Cyber Crimes/Information Technology Act	0	0	0	0	0	0	0	0	0	0	0	1	1
26	Prevention of Witchcraft/Witch Practices Act	0	0	0	0	0	0	0	0	0	0	0	0	0
27	Other SLL crimes	0	0	0	0	0	0	0	0	0	0	0	0	0
28	Total SLL Crimes	4	16	6	0	11	44	24	106	15	35	9	1	271
29	Total Crimes against Children	7	22	6	0	31	56	25	140	15	35	47	1	385

